

Zero TB Cities: Karachi Update

Aamir Khan MD, PhD Executive Director, IRD

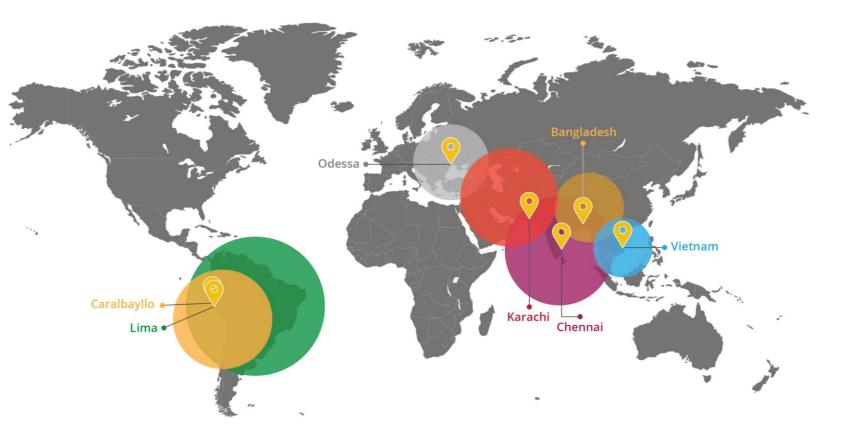






Zero TB CITIES is a global initiative targeted at creating "islands of elimination" with strong local ownership in high burden settings

Zero TB implements evidence-based Search, Treat & Prevent approaches from around the world shown to be successful in controlling TB









CENTER FOR GLOBAL HEALTH DELIVERY-DUBAI HARVARD MEDICAL SCHOOL



Advance Access & Delivery

Zero TB Cities and distric Current, new and potential: NORT

Almaty, Kazakhstan** Balti, Moldova Chennai, India Dhaka, Bangladesh* Geissen, Germany Hai Phong, Vietnam Hanoi, Vietnam Ho Chi Mihn City, Vietnam Indore, India** Karachi, Pakistan Kathmandu, Nepal** Kano, Nigeria** Kisumu, Kenya Lagos, Nigeria ** Lima (Carabayllo), Peru

Melbourne, Australia** Mexicali, Mexico Mtata, South Africa** Mumbai, India** Muscat, Oman** **Odessa**, Ukraine Pattaya, Thailand** Peshawar, Pakistan Quetta, Pakistan** Shenzhen, China* Sofia, Bulgaria** Tbilisi, Georgia** Ulaanbaatar, Mongolia Vladimir, Moscow



* First of multiple cities planned ** Discussions of alignment underway

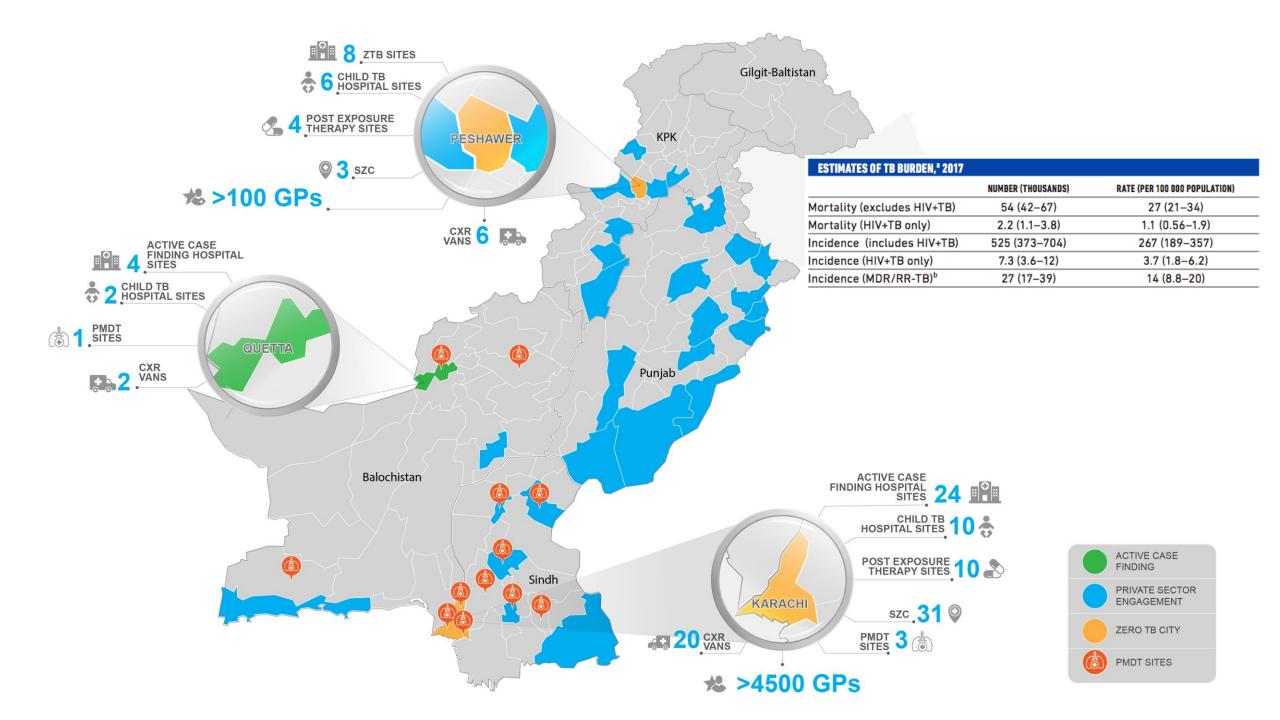
Pakistan's Zero TB Initiative

Global Fund Support 2016-2017 USD 40m – Zero TB Karachi +32 districts 2018-2020 USD 40m – Zero TB Karachi, Peshawar, Quetta + 32 districts













~1200 staff > 3 million symptom screened >950,000 CXR screened >61,000 Cases notified

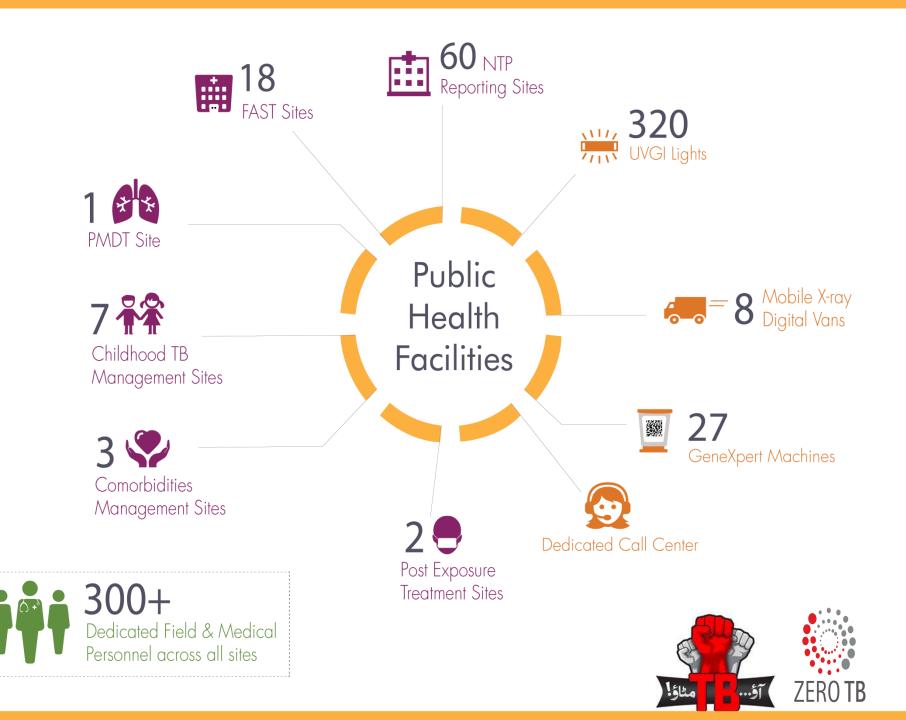
55 mobile x-ray vans





TB











Spread the word !

Do not take 2 weeks of cough lightly ! Visiting your nearest public and private hospital or Sehatmand Zindagi Centre today for free TB testing and Treatment! #AaoTBMitao #TB







Spread the word !

...

Give treatment to people fighting TB - instead of punishment! Do not take 2 weeks of cough lightly ! Visiting your nearest public and private hospital or Sehatmand Zindagi Centre today for free TB testing and Treatment! ... See More





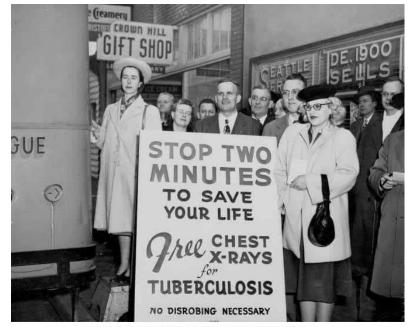
Spread the word !

Do not take 2 weeks' of coughing lightly! Visit your nearest public, private hospital or Sehatmand Zindagi Centre for free TB testing and treatment in Karachi, Pakistan ! #AaoTBMitao





•••



















آؤ.











Social Enterprise Scale-up in Pakistan (2017-Current)

61

Newly designed & branded centers in 27 districts and 3 Provinces

28

Additional centers setup as part of **Zero TB Karachi**



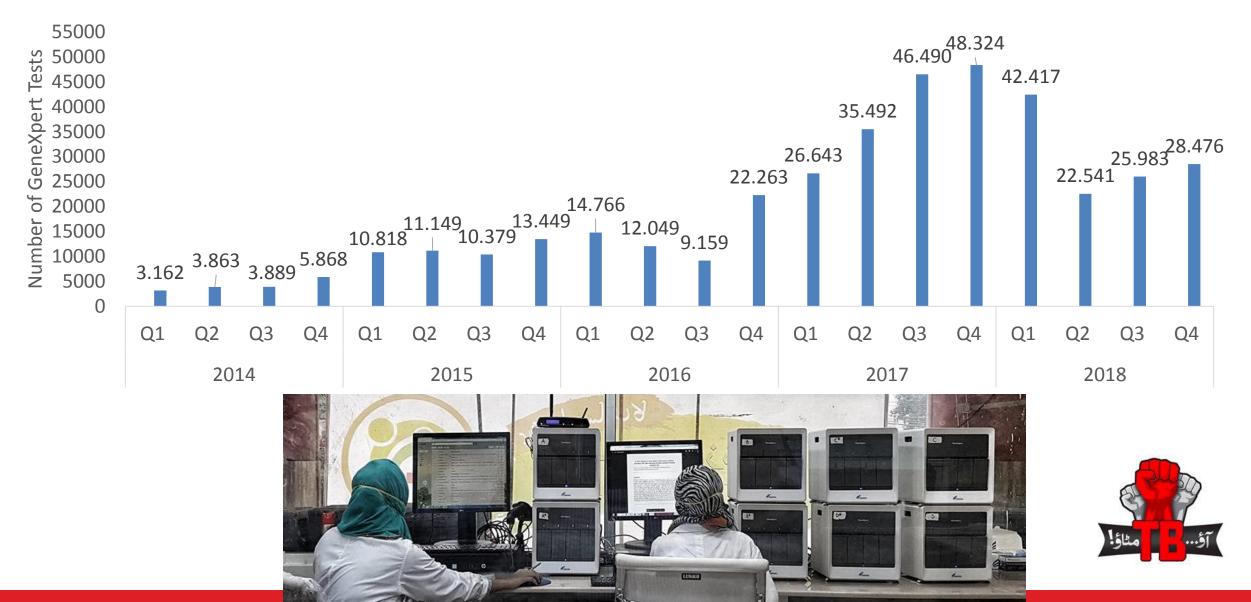






GeneXpert Cartridge Use Karachi Zero TB sites 2014 - 2018

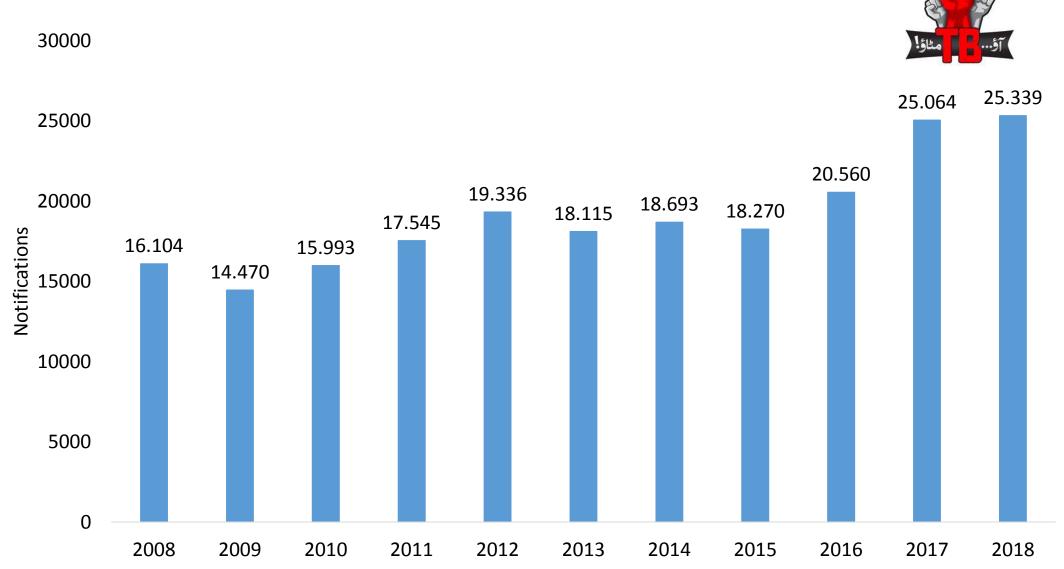




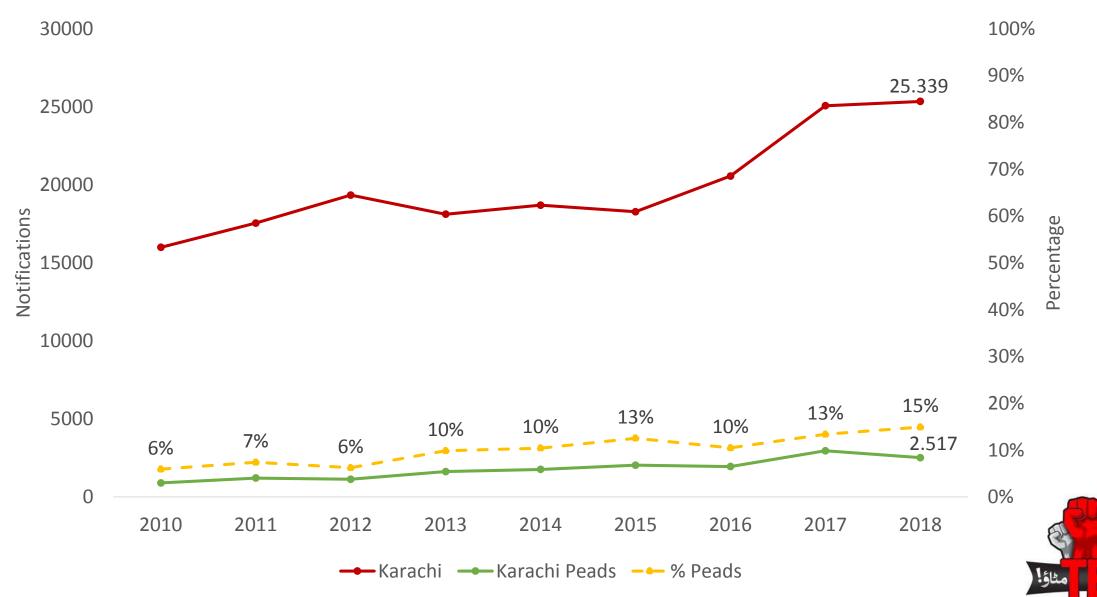
Comparing Case Finding Approaches for Adults (Karachi) (Jan 2018 – Dec 2018)

	Ches	t X-ray / CA	Other Case-finding models				
Cascade	Indus (Hospitals)	Indus (Community)	CHS (Community)	Indus+CHS* (Jail)	Indus+CHS* (Factory)	CHS (GPs)	Indus (Contacts)
Screened	197,346	86,622	111,909	10,071	10,221	41,276	5,069
Presumptive	17, 839	6,147	9,584	597	686	5,174	-
B+ve (Rif+ Included)	1,708	396	172	23	5	57	16
Cases	2,332	475	669	106	13	283	49
Yield from presumptive	13%	8%	7%	18%	2%	6%	-
Yield from screened	1.2 %	0.5 %	0.6 %	1%	0.1 %	0.7 %	1 %
NNS	85	182	167	95	786	146	103

Karachi: All Forms TB Notifications

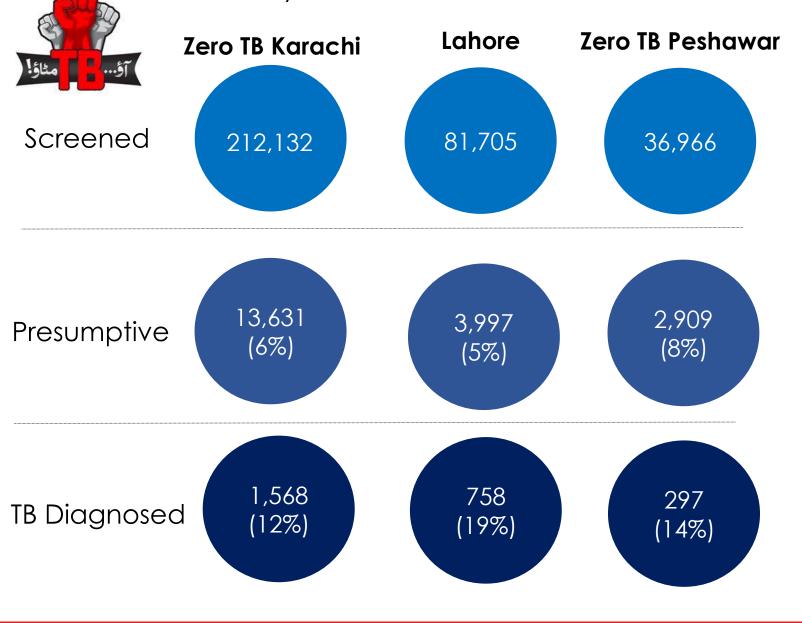


Zero TB Karachi: Childhood TB as a Proportion of All Forms Case Notifications 2010 – 2018



^{*}Q4 2018 numbers are self counted from TB03 registers

Karachi, Lahore, Peshawar: Childhood TB Program July 1, 2016 – June 30, 2018





Zero TB Karachi Post Exposure Therapy among Household Contacts October 2016 – June 2018



Drug Susceptible TB

7917	165 (2%)	3,440 (44%)	1,348 (39%)
CONTACTS EVALUATED	DIAGNOSED WITH TB	STARTED PREVENTATIVE TREATMENT	COMPLETED PREVENTATIVE TREATMENT
1,701	10 (1%)	738 (44%)	349 (47%)

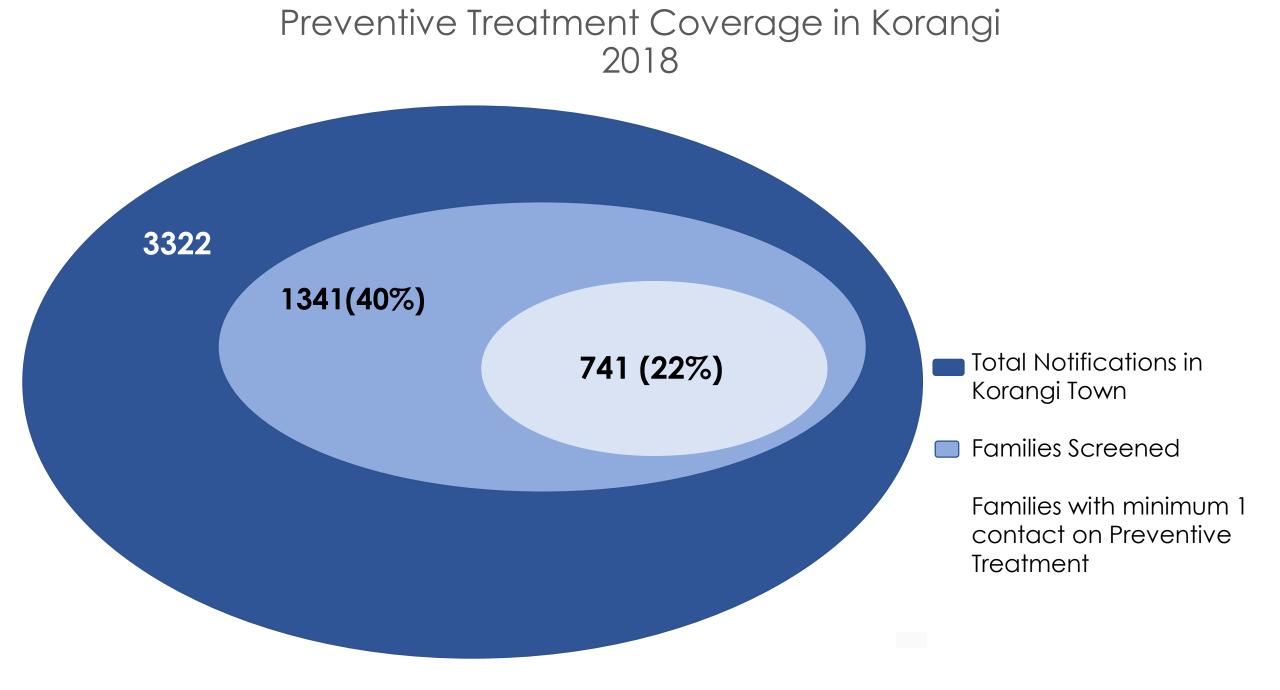
Drug Resistant TB

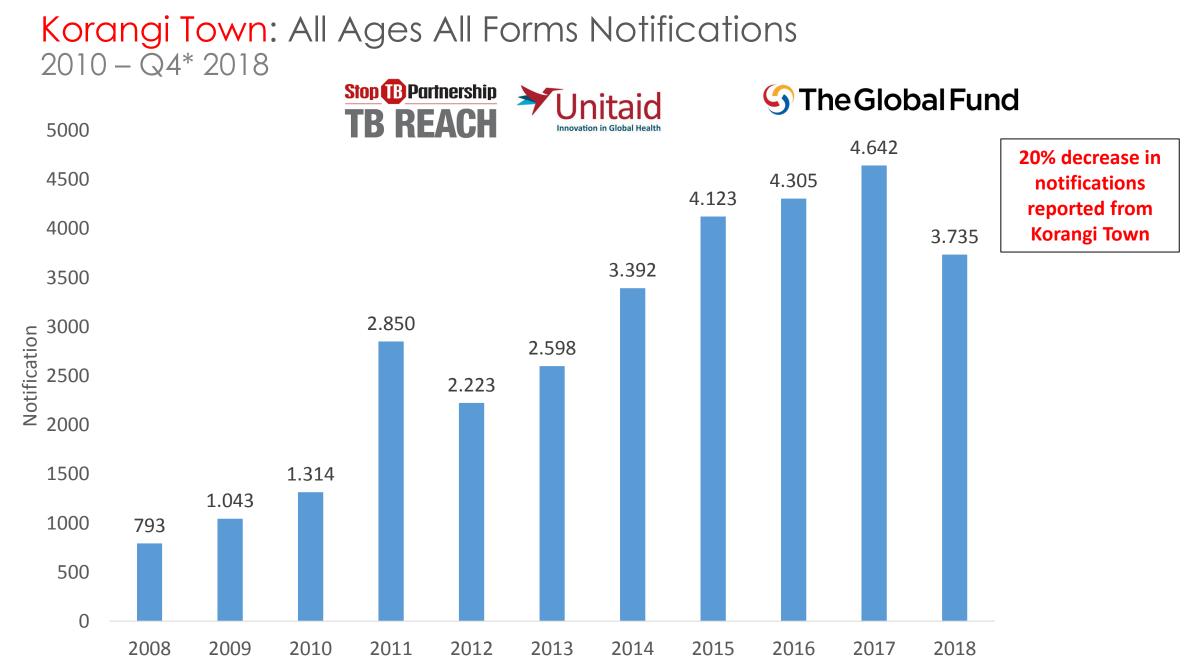
Post Exposure Treatment Outcomes Oct 2016 – Feb 2018



Indicators	6 Months INH		3HP		Grand Total	
	Ν	%	Ν	%	Ν	%
Started on Treatment	875		1589		2464	
Outcome Available	875	100	1369	86	2244	91%
Treatment Completed	423	48	974	61	1397	57%
Not Completed Tx	442	51	382	24	825	33%
PET Stopped by Doctor	2	0.2	9	0.6	11	0.4
Shifted to another city	4	0.4	4	0.3	8	0.3
Diagnosed with Disease after Started on Tx	4	0.4	0	-	4	0.2
Treatment Completion Rate	48%		71%		62%	







Korangi Town includes 5 BMUs: Indus Hospital, SZC Korangi, SGH Korangi, Sindh Anti TB Association, and Baldia Maternity Home *Q4 includes only self counted numbers from high volume sites in Karachi

Korangi Town: All Forms Notifications of 3 High Volume BMUs 2008 – Q4* 2018

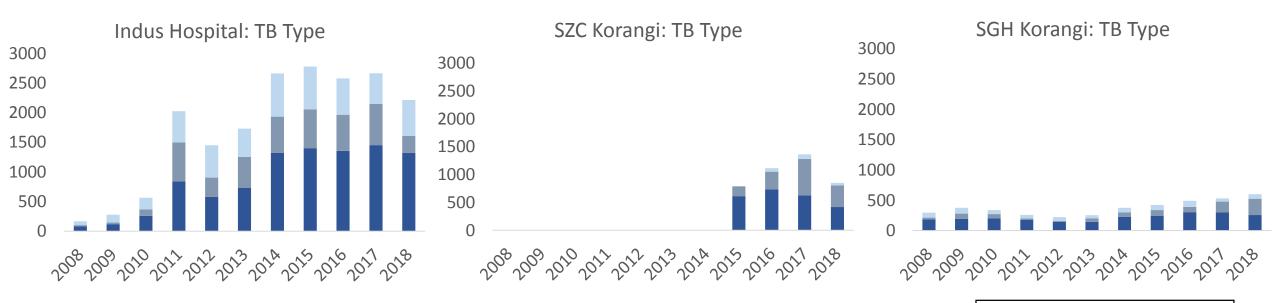
- In 2018: site contributed to 59% of Korangi's total notifications
- **17%** decrease in all forms notifications from 2017
- 9% decrease in B+
- 59% decrease in B-
- 17% increase in EPTB

- In 2018: site contributed to 23% of Korangi's total notifications
- 38% decrease in notifications from 2017
- 33% decrease in B+
- 41% decrease in B-
- 46% decrease in EPTB

- In 2018: site contributed to 16% of Korangi's total notifications
- 13% increase in notifications from 2017
- 14% decrease in B+
- 50% increase in B-
- 40% increase in EPTB

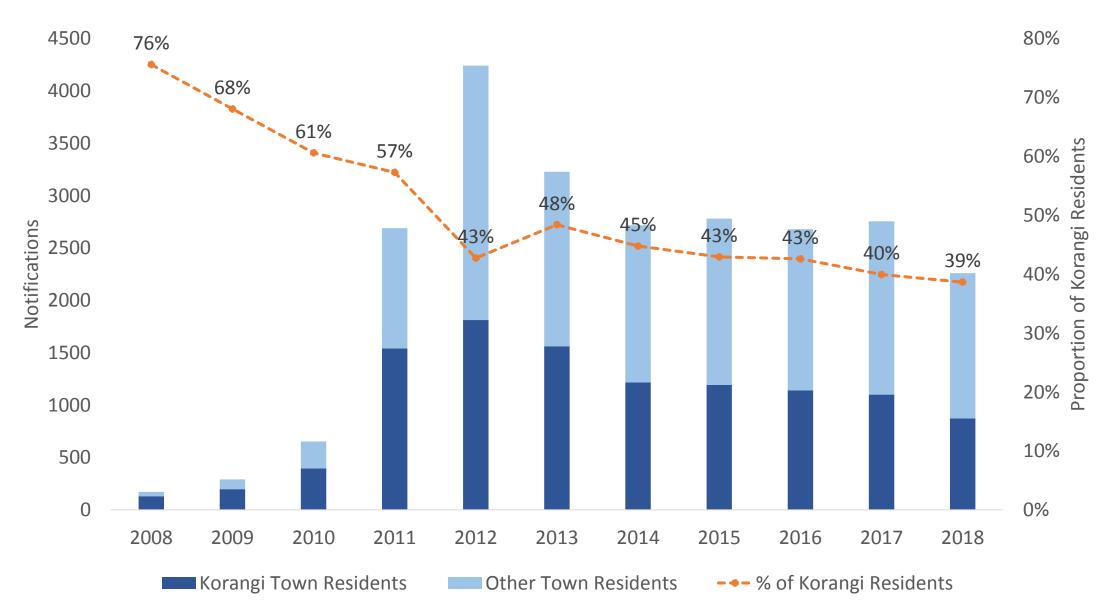
B+

EPTB

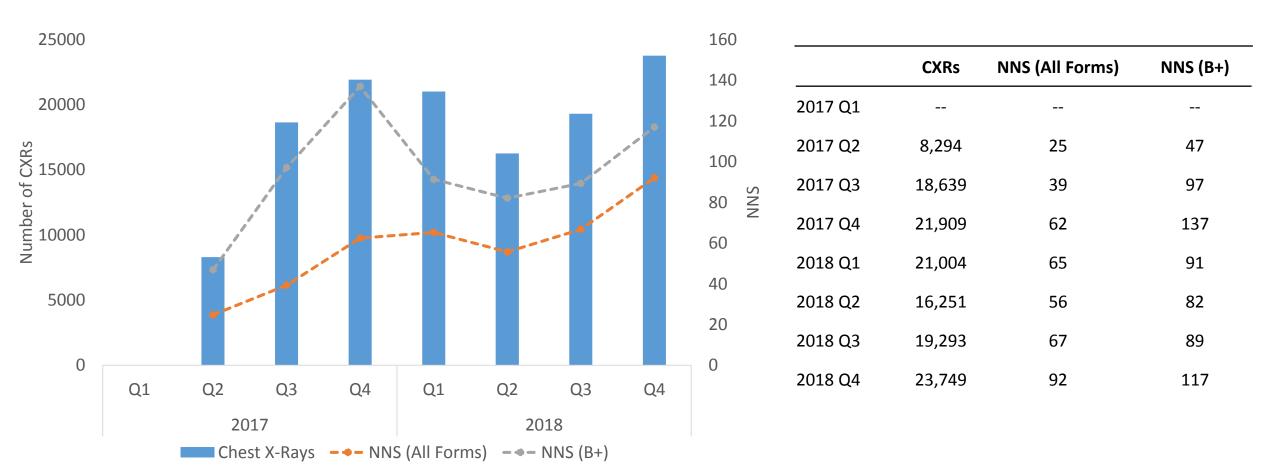


Korangi Town includes 5 BMUs: Indus Hospital, SZC Korangi, SGH Korangi, Sindh Anti TB Association, and Baldia Maternity Home *Q4 includes only self counted numbers from high volume sites in Karachi

Indus Hospital: All Forms Notifications and Proportion of Korangi Residents 2008 – 2018



ZeroTB Interventions in Korangi: Number of CXRs and NNS (GHD&CHS) Q1 2017 – Q4 2018

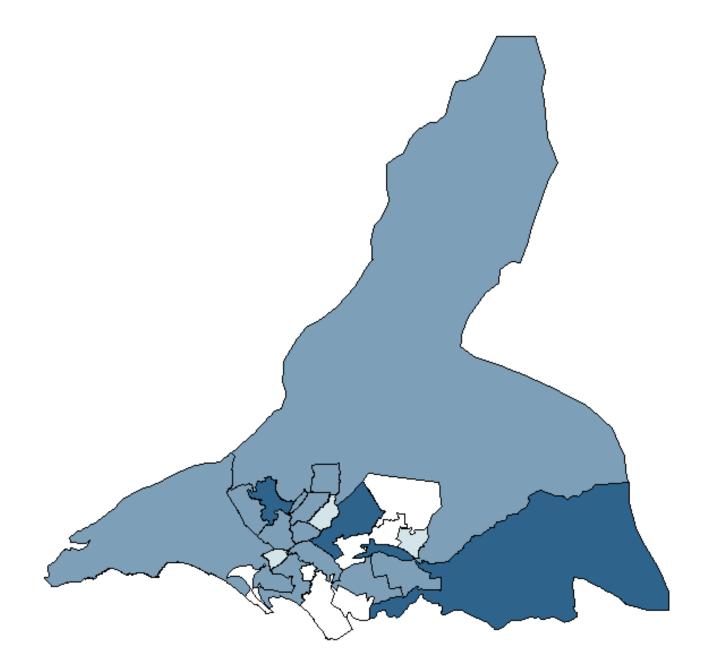


NNS: # of CXRs/# of cases

ZTB Interventions include GHD performed CXRs (community and facility), CHS run community camps and CHS center CXRs

Community Chest X-ray Screening Yield by Town

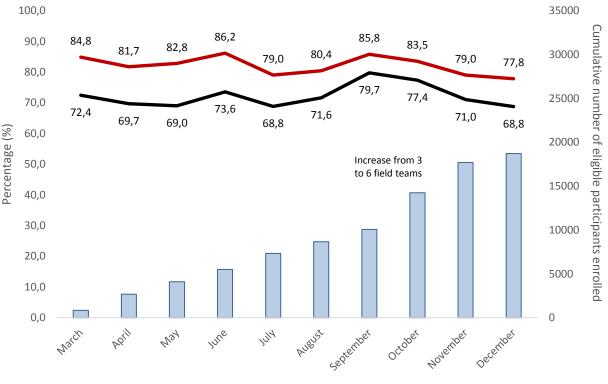
Town	Yield
Bin Qasim Town	1.23
Orangi Town	0.93
Shah Faisal Town	0.89
Gulshan Town	0.82
Baldia Town	0.70
Landhi Town	0.70
Gadap Town	0.68
S.I.T.E. Town	0.63
Jamshed Town	0.60
New Karachi Town	0.53
Saddar Town	0.52
Liaqatabad Town	0.47
Kemari Town	0.45
North Nazimabad Town	0.43
Korangi Town	0.42
Malir Town	0.37
Lyari Town	0.30
Gulberg Town	0.29



Karachi Zero TB Transmission Survey (ZTTS) – funding at risk!

- Estimate the prevalence of culture-confirmed (diagnosed and undiagnosed) pulmonary TB in adults in 3 districts in Karachi
- 2. Estimate the annual risk of *Mycobacterium tuberculosis* infection in children aged 2-4 years in 3 districts in Karachi
- 3. Assess the feasibility of using IGRAs on a large scale in a lowincome setting





Total Eligible — Participation Rate (Consent & Verbal screen)

screen) — Participation Rate (Verbal & CXR)

Enrolment Number from - 6 teams							
Month	Jan	Feb	Mar	Apr	May	June	
# of Teams	6	6	6	6	6	6	
Enrolment/week	1,020	1,020	1,020	1,020	1,020	1,020	
Monthly Enrolment*	5,100	4,080	4,080	4,080	2,040	3,060	
Enrolment in ZTTS from Jan till .	22,440						
Total Enrolment in ZTTS - March 2018 till June 2019 (projected) [^]					44,188		

Cumulative enrolment of eligible study participants and monthly participation rates

Adolescent & Health Leadership Course















I AM CHANGING LIVES

by leading Karachi's war on TB

Rabia Maniar Program Manager



I AM CHANGING LIVES

by treating the sickest patients

Maria Fakhar Doctor



I AM CHANGING CHANGING Dy designing mobile apps for health

Maimoona Kausar Software Developer





by generating evidence for what works

Palwasha Khan Clinical Research











Advance Access & Delivery

Acknowledgements





National TB Control Program



Community Health Solutions







Stop B Partnership TB REACH





JOHNS HOPKINS BLOOMBERG SCHOOL of PUBLIC HEALTH

Notifications by Partner under IHN Grant Q4 2016 – Q3 2018

Ĵ.

Year	PR	SR: CHS	SR: GSM	Total
2016 (only Q4)	1,256	562		1,818
2017	8,372	7,626		15,998
2018 (until Q3)	7,565	14,234	21,882	43,681
Total	17,193	22,422	21,882	61,497