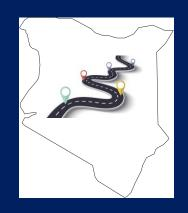
Introducing the 4-month regimen for children and adolescents with non-severe TB in Kenya: implementation experiences

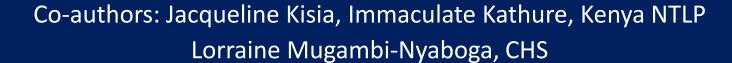


Elizabeth Maleche Obimbo

Professor of Paediatrics & Respiratory Medicine
University of Nairobi, Kenya
Committee of Experts for Child TB, Kenya NTLP



University of Nairobi



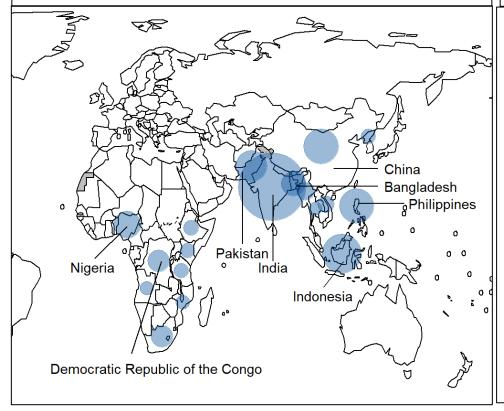




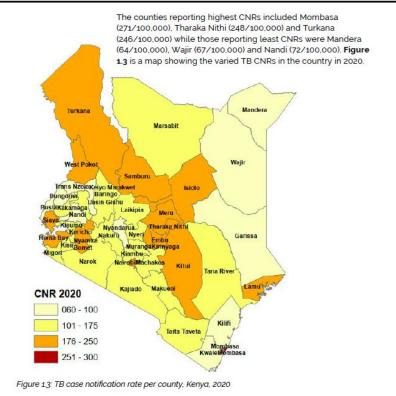


This is Kenya – Demographics, TB burden

Gobal TB Report 2022. No. of incident TB cases in top 30 countries globally.



Kenya TB case notification rate 2020. 251 (152-373) per 100,000

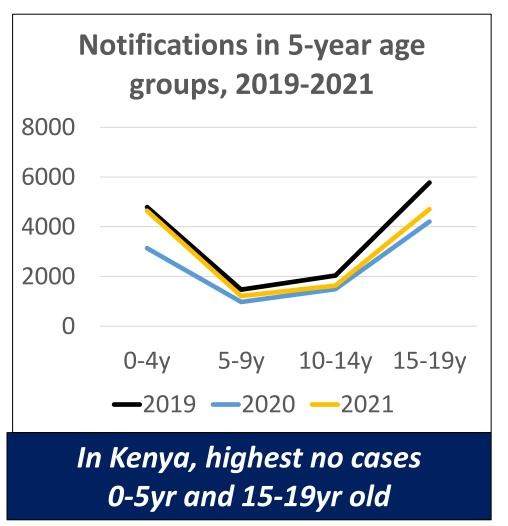


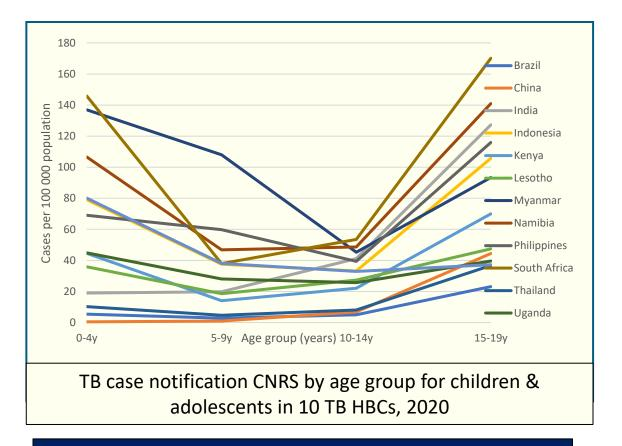
Demographic Characteristic	Detail		
Population	54 million		
Median Age	19 years		
Life Expectancy	63 years		
Fertility rate	3.2 live births per woman		
Under 5 mortality rate	36 per 1000		

Among top 30 TB burden countries in the world EIGHT ARE IN AFRICA, INCLUDING KENYA Kenya Kenya Short-course child TB regimen-Kenya. Maleche-Obimbo 2023

High level of TB in most counties in

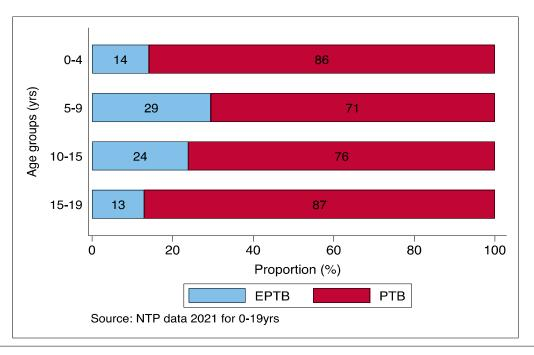
TB in children and adolescents in Kenya Highest hit age groups: children <5yr, older teenagers 15-19

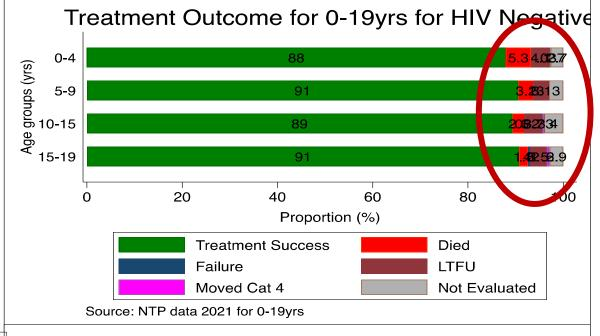




10 high burden TB countries globally: highest no cases: U5yr and older teens

Type of TB, Treatment Outcomes: 0 – 19 years, Kenya 2021





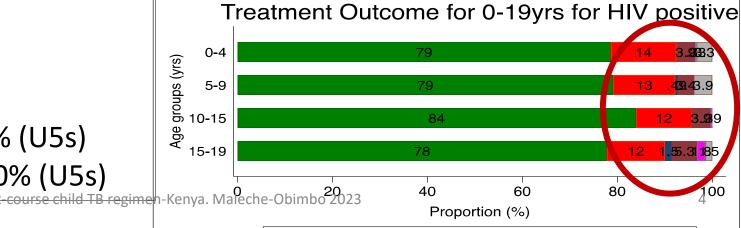
Pulmonary TB: 71% to 87%

Treatment success <15 yrs

All: 87.5%. HIV+: 80.9%

Death HIV neg: 1.4 (15yr+) to 5.3% (U5s)

Death HIV pos: 12.1 (15y+) to 14.0% (U5s)



Updated Guidelines on Management of TB in Children & Adolescents: W.H.O. 2022

WHO consolidated guidelines on tuberculosis

WHO operational handbook on tuberculosis

Module 5: Management of tuberculosis in children and adolescents 5.1. Treatment shortening in children and adolescents with non-severe TB

Recommendation:

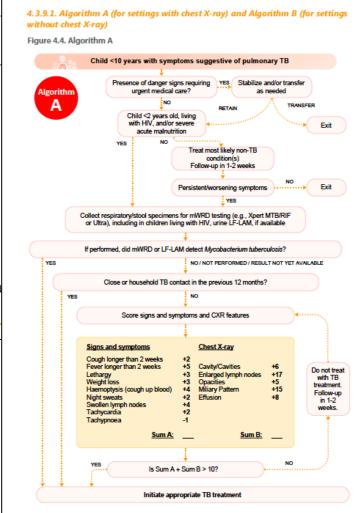
In children and adolescents between 3 months and 16 years of age with non-severe TB (withous uspicion or evidence of MDR/RR-TB), a 4-month treatment regimen (2HRZ(E)/2HR) should be used.

(Strong recommendation, moderate certainty of evidence)

Remarks

- Non-severe TB is defined as: Peripheral lymph node TB; intrathoracic lymph node TB without airway obstruction; uncomplicated TB pleural effusion or paucibacillary, non-cavitary disease, confined to one lobe of the lungs, and without a miliary pattern.
- Children and adolescents who do not meet the criteria for non-severe TB should receive the standard six-month treatment regimen (2HRZE/4HR), or recommended treatment regimens for severe forms of extrapulmonary TB.
- The use of ethambutol in the first two months of treatment is recommended in settings with a high prevalence of HIV,²⁶ or of isoniazid resistance.²⁷

https://www.who.int/health-topics/tuberculosis




Kenya National Committee of Experts (CoE) on Child-adolescent TB & Lung Disease: Driver of Adaptation

National TB / Lung Program

- ✓ Head NTLP
- ✓ Paed focal person (Dr)
- Commodity
- Laboratory
- ✓ M&E
- Logistics

Academia - Universities

- ✓ Paediatric Pulmonologist,
- **Implementation** Scientist
- ✓ Infectious Dx specialists



Kenya Ministry of Health

- ✓ National AIDS Program
- Division of Child/Adol Health

Kenya Medical Research Institute

✓ Researchers in Child TB (Paed IS)

Development Partners

- ✓ CHS-TB ARC (CHS)
- ✓ Global Fund
- ✓ WHO TB focal person

Overview of the steps taken in review new WHO guidelines, and adaptation for Kenya paediatric guidelines

Step 1

Child-adolescent TB Committee of Experts (COE)

July to August 2022

Virtual & Face-toface meetings

Familiarisation and Discussion of the WHO 2022 recommendations

Step 2

Data Synthesis & Guideline adaptation

Experts & Implementers

3-day on-site workshop

Sept 2022 (3-days)

Reviewed evidence for new guidelines

Analysed Local National Data

Examined local relevant guidelines

Adapted Kenya guideline


Step 3

Sensitised wider stakeholders new algorithms & short-course TB treatment for children Half day meeting (on-site + virtual) Oct 2022

Presentation of the algorithm and proposed short-course TB treatment regimen to wider audience of stakeholders

- County representatives TB, TB-HIV
- Other MoH units child health
- Faith based & Private Health Providers
- TB/lung Experts
- Patient communities, CSOs
- Professional associations
- Private Health Providers
- Other partners

Data Synthesis & Guideline adaptation Experts & Implementers 3-day on-site workshop



Paediatricians from CoE, Academia
Prof Maleche-Obimbo (Pulmonologist)
Dr Jacquie Oliwa (Implementation scientist)



- •Reviewed evidence for new guidelines
- Analysed Local National Data
- Examined local relevant guidelines
- Adapted Kenya paediatric TB guidelines



WHO guide: How to decide which child gets 4 vs 6 mth TB regimen:

Box 5.3 Eligibility criteria for the 4-month regimen (2HRZ(E)/2HR) in children and adolescents aged between 3 months and 16 years with non-severe pulmonary or peripheral lymph node TB in various settings

In children and adolescents who have undergone bacteriological testing and CXR, a 4-month treatment regimen should be started in children and adolescents meeting all of the following three criteria:

- CXR findings consistent with non-severe TB (CXR should ideally be done at baseline, but it can be performed at any point during the treatment course):
 - intrathoracic lymph node TB without significant airway obstruction; or
 - PTB confined to one lobe with no cavities and no miliary pattern; or
 - uncomplicated pleural effusion (without pneumothorax or empyema);
- TB that is negative, trace, very low or low using Xpert MTB/RIF or Ultra, or sputum smearnegative (if Xpert MTB/RIF or Ultra not available);
- the child or adolescent has mild TB symptoms that do not require hospitalization. ^a

Microbiologic tests

Ability to classify as...

- "Paucibacillary" Xpert or ultra (trace, very low, low)
- or bacteriologic negative by sputum smear or xpert

INVESTIGATIONS TO DECIDE (WHO 2022)

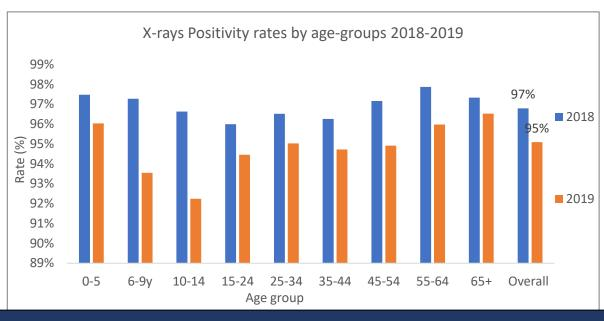
Chest x-ray

Ability to identify the following pathology in the child's CXR....

- Intrathoracic LN no airway compression
- Pleural effusion "uncomplicated",
- No of lobes with pathology one
- Rule out miliary pattern
- Be sure no cavitation



How useful was CXR for TB diagnosis in Children & Adolescents in Kenya? Kenya 2019 CXR Data



What % of children with presumed TB got CXR?

<5 yrs: 66%

5 - 9 yrs: 52%

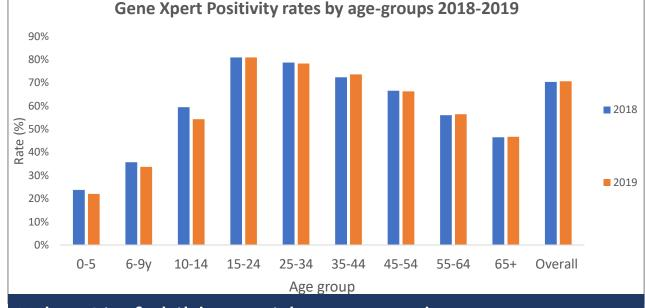
10 – 14 yrs: 41%

Age group	Total Patients 2019	X-rays Done 2019	X-ray Uptake (%)	Positivity rate (%)
0-5	5118	3380	66%	96%
5-9	1141	589	52%	94%
10-14	2057	851	41%	92%
15-24	15056	4039	27%	94%
25-34	21945	6329	29%	95%
35-44	18479	6058	33%	95%
45-54	10842	3953	36%	95%
55-64	5645	2309	41%	96%
65+	5537	2735	49%	97%
Overall	85820	30243	35%	95%

Half to one-third of children & adolescents <15 yr with presumed TB DID NOT HAVE CXR ACCESS. This may delay TB treatment decision

How useful was Xpert for TB diagnosis in Children & Adolescents in Kenya?

Kenya 2019 Xpert Data



What % of children with presumed TB got an

Xpert test?

<5 yrs: 22%

5 - 9 yrs: 42%

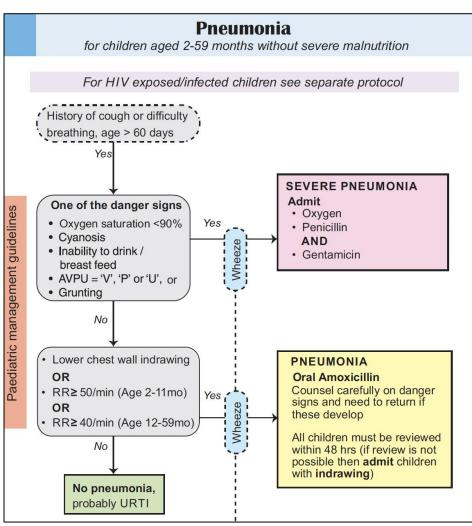
10 – 14 yrs: 55%

Age group	Patients	Done	-	Positivity rate (%)
Age group	2013	2013	(70)	1466 (70)
0-5	5118	1103	22%	22%
5-9	1141	481	42%	34%
10-14	2057	1126	55%	54%
15-24	15056	9770	65%	81%
25-34	21945	14658	67%	78%
35-44	18479	12380	67%	74%
45-54	10842	7007	65%	66%
55-64	5645	3529	63%	56%
65+	5537	3389	61%	47%
Total	85820	53443	62%	71%

50 to 80% of children & adolescents <15 yr with presumed TB NOT ABLE TO GET SPECIMEN TO XPERT LAB. MTB DETECTION LOW (14% BC overall).

TB treatment decision based on clinical +/- CXR for majority

Classifying severe respiratory disease in child Kenya MoH paediatric protocols — IMCI/ETAT




Severe respiratory disease:

- Cyanosis, SPO2 <90%
- Chest wall indrawing
- Grunting, increased work of breathing

Other danger signs indicating severe illness:

- Unable to drink/breastfeed
- Drowsy/reduced consciousness (AVPU <A)
- Signs of shock



Kenya 2023: Proposed treatment regimens for children 10 years and below

* All children 11 years and above will require the 6 month regimen

	Eligibility for 4 month regimen	Eligibility for 6 month regimen	Eligible 12 month regimen
Type of TB	Non-severe Pulmonary TB Peripheral LN TB	Severe Pulmonary TB Extra Pulmonary TB (excluding TB meningitis, Osteoarticular and peripheral LN TB)	TB Meningitis Osteo-articular TB
Indicators of severity	Stable enough to be managed as an outpatient	All hospitalised patients	Any setting
	No danger signs	A sick child at diagnosis with any danger sign Respiratory danger signs: In respiratory distress (oxygen saturation <90%, cyanosis, grunting, chest in-drawing)	
Immune status	Is HIV negative, not severely malnourished, not immune suppressed	Infants < 1yr (immature immune system), HIV positive, severe malnutrition, any immunosuppressed child	
Bacteriologic status (where available)	Bacteriologically negative OR Clinically diagnosed TB	Bacteriologically confirmed Drug-susceptible TB	
Treatment regimen	4 month regimen: 2HRZE/2HR	6 month regimen: 2HRZE/4HR	12 month regimen 2HRZE/10HR

[•] If the child has known contact with a person with drug-resistant TB, this table does not apply....

[•] Start the child on tredtment as penthe Drug-Resistant TB guidelines

Overview of the steps taken in review new WHO guidelines, and adaptation for Kenya paediatric guidelines

Step 1

Child-adolescent TB Committee of Experts (COE)

July to August 2022

Virtual & Face-toface meetings

Familiarisation and Discussion of the WHO 2022 recommendations

Step 2

Data Synthesis & Guideline adaptation

Experts & Implementers

3-day on-site workshop

Sept 2022 (3-days)

Reviewed evidence for new guidelines

Analysed Local National Data

Examined local relevant guidelines

Adapted Kenya guideline

Step 3

Sensitised wider stakeholders new algorithms & short-course TB treatment for children
Half day meeting (on-site + virtual) Oct 2022

Presentation of the algorithm and proposed short-course TB treatment regimen to wider audience of stakeholders

- County representatives TB, TB-HIV
- Other MoH units child health
- Faith based & Private Health Providers
- TB/lung Experts
- Patient communities, CSOs
- Professional associations
- Private Health Providers
- Other partners

Implementation Steps: Short-course TB regimens for children (& revised clinical diagnostic algorithm)

'					
Addendum to TB guidelines Revise tools, training material Commodity planning	Endorsement by TB Interagency Coordinating Committee		Sensitisation & Dissemination Professional Societies via Conferences, Webinars		Piloting new algorithm Training HCWs Launch & Roll-Out Country-wide
Workshops Q4 2022 to Q2 2023	Meeting Nov 2022		Conferences, webinars Q4 2022 to Q4 2023		Piloting Q4 2022 to Q2 2023 Launch & Roll out Q4 2023
Incorporate input from the COE/stakeholder forum to the algorithm and regimen proposals Draft an addendum to the current guidelines Review reporting tools Develop training material for sensitisation and dissemination	Endorsement by the TB ICC Adoption of the guideline addendum & revised tools		Respiratory Society of Kenya - November 2022 (400) Pan-African Thoracic Society - June 2023 (500) Paediatric Association Congress - April 2022 (500) Infectious Disease Society		Pilot diagnostic algorithm selected counties Q4 2022 – Q2 2023 Lessons used to fine-tune tools. CoE final review Q3 2023 Trainer of trainers, cascade to health teams country-wide Official launch, nationwide
Commodity planning	Short-course child	d TB reş	Conference — October 2023 (600) TOTAL: 2000 pax gimen-Kenya. Maleche-Obimbo 2023		Roll out of the shorter regimen December 2023 15

A Call to ACTION! It's time to WIN THE BATTLE and END TB in children and adolescents!!



Courtesy of NTLP. FAQs child TB. www.chskenya.org

Acknowledgements & Appreciation



To the guidelines adaptation team

Special appreciation

Kenya NTLP team

- Dr Jacqueline Kisia
- Dr Immaculate Kathure
- Ms Druscilla Nyaboke (M&E)

CHS TB-ARC

Dr Lorraine Mugambi-Nyaboga

Dr Irungu Karuga

University of Nairobi/KEMRI
Dr Jacqueline Oliwa



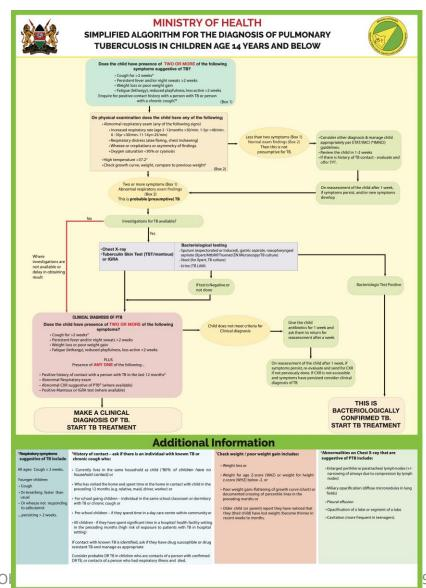
Courtesy of NTLP. FAQs child TB. www.chskenya.org

SUPPLEMENTAL SLIDES

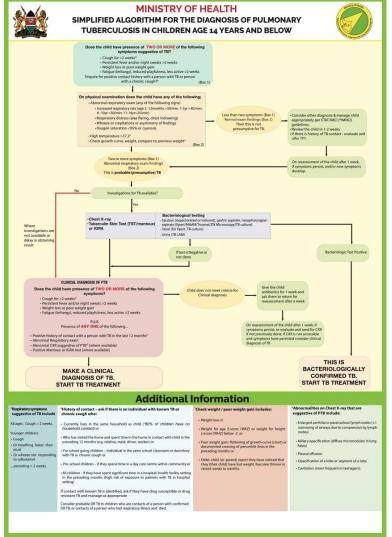
Kenya child TB diagnostic algorithm 2022

Kenya decision

- Strengthen existing diagnostic approaches.
- Empower Health Care Workers to make clinical diagnosis in children, and make TB treatment decision
- Recognise that TB progresses faster and is more severe in children



Kenya simpilified algorithm for diagnosis of PTB in children <15yr



Does the child have presence of TWO OR MORE of the following symptoms suggestive of TB?

- Cough for >2 weeks^a
- Persistent fever and/or night sweats >2 weeks
- · Weight loss or poor weight gain
- · Fatigue (lethargy), reduced playfulness, less active >2 weeks

Enquire for positive contact history with a person with TB or person with a chronic cough?^b

On physical examination does the child have any of the following;

- · Abnormal respiratory exam (any of the following signs)
 - Increased respiratory rate (age 2 -12months >50/min. 1-5yr >40/min. 6 -10yr >30/min. 11-14yr>25/min)
 - Respiratory distress (alae flaring, chest indrawing)
 - ·Wheeze or crepitations or asymmetry of findings
 - •Oxygen saturation <95% or cyanosis
- · High temperature >37.2°
- · Check growth curve, weight, compare to previous weight^o

(Box 2)

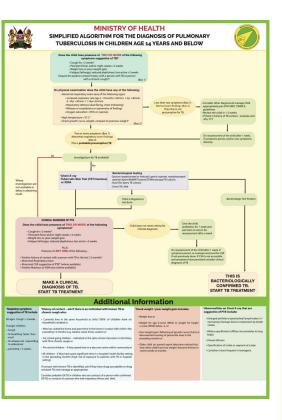
(Box 1)

Two or more symptoms (Box 1)
Abnormal respiratory exam findings
(Box 2)

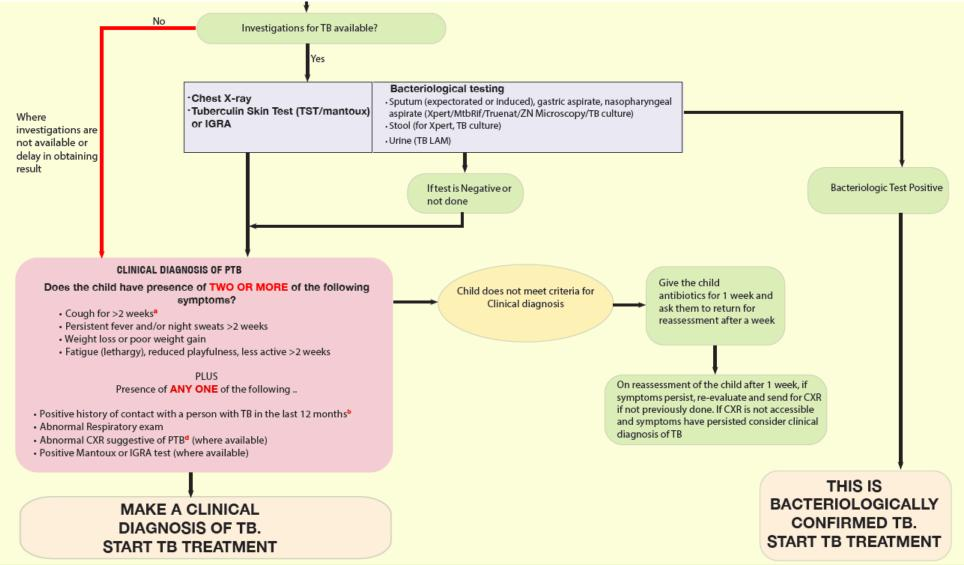
This is probable (presumptive) TB

No

Investigations for TB available?



Kenya Simplified diagnostic algorithm for Pulmonary TB in children <15 yr



Simplified Algorithm for the Diagnosis of Pulmonary TB in Children Age <= 14 years. Kenya 2023

Presence of TWO or more of the following symptoms...

- Cough > 2weeks (or wheeze, fast breathing, DIB)
- Weight loss or poor weight gain
- Persistent fever and/or night sweats > 2 weeks
- Fatigue, reduced playfulness, less active > 2 weeks

PLUS

Presence of any ONE of the following....

- Positive contact history with person with Tb or chronic cough in past 12 months
- Abnormal Respiratory exam (tachypnoea, wheeze/creps, resp distress, SPO2 <95%)
- CXR suggestive of PTB (where available)
- Positive Mantoux or IGRA test (where available)